
UNIVERSITY | TECHMENT OF TWENTE. | CENTRE

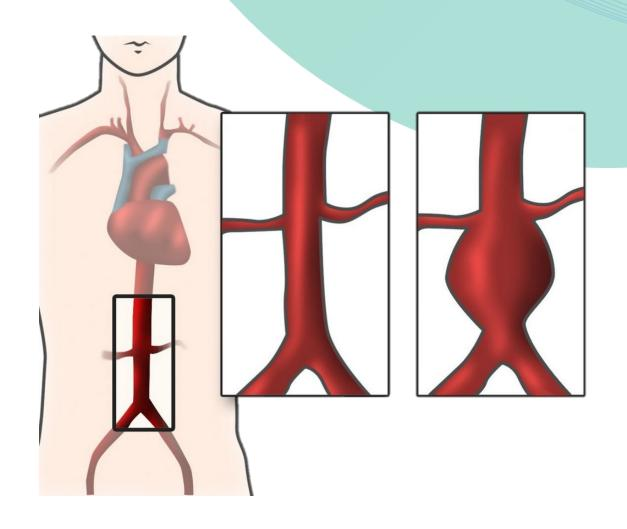
# THE SHAPING A TECHMED HEALTHY EVENT FUTURE

13.25 | Improving surgical training and preparation with patient specific 3D printed models | Chiel de Nijs

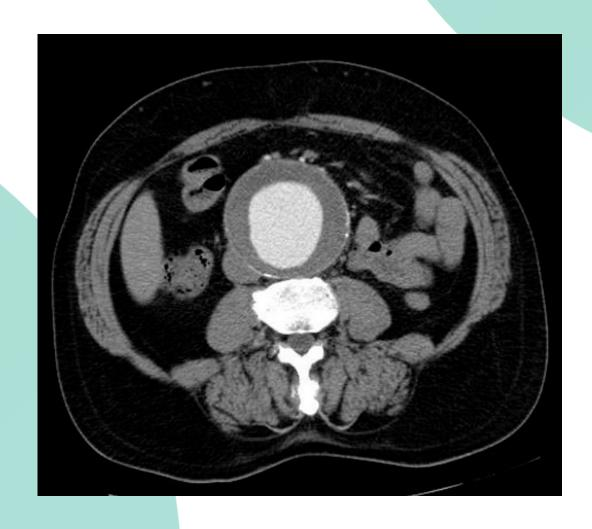


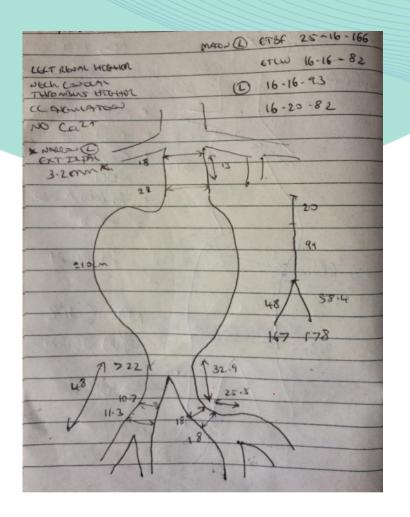


### A DANGEROUS LIMITATION IN LIFE-SAVING SURGERY Abdominal Aortic Aneurysm



### Surgeon prepares to save a life





#### **TECHNOLOGY**

- High accuracy (10 μm)
- Transparent
- Flexible
- Affordable
- CT scan to shipped product in 24h



#### **VALIDATION**

- International pilot in 15+ hospitals in 2022
- OR times reduced
- Complications reduced
- More confident staff
- They are now our clients





UNIVERSITY | TECHMENT OF TWENTE. | CENTRE

# THE SHAPING A TECHMED HEALTHY EVENT FUTURE

13.25 | Improving surgical training and preparation with patient specific 3D printed models | Chiel de Nijs